

# **PRODUCT GUIDE**

**ENGLISH** 

**AUGER TORQUE EUROPE LTD** 

**ISSUE 13-1** 





# A Customer-Driven Global Company

Established in Europe in 1998, Auger Torque has created a new standard in the Earth Drill and Trencher Attachment market by putting you, the customer, at the centre of everything we do.

In 2005, after surveying the market carefully, we released a new range of innovative products, designed to provide unrivalled reliability and cost effective operation.

Auger Torque is proud to have become part of the Kinshofer Group of companies in 2015. With the backing of the German attachments giant Auger Torque has since enjoyed even greater growth in all areas of its business operations.

Auger Torque's five manufacturing bases around the globe are busy satisfying the ever-growing demand for high-quality products in over seventy countries and on all seven continents.

Auger Torque - A manufacturing company with Global distribution and dealer networks.







**Double Pin Cradle Hitch** 

SOFT

6.5M

6.5M

6M

6M

6M

5M

5M

4M

DRILLING DEPTH IN METRES\*\*

MEDIUM

5.9M

5.4M

5.4M

5.4M

4.5M

4.5M

3.6M

AUGER DIA

(mm)

150

200

225

250

300

350

400

450

500

600

750

800

900

GUIDE TO DRILLING PERFORMANCE\*



#### **BACKHOES**

#### **S6 AUGERS** 150mm-900mm Dia

3,281-10,662 Nm Torque Range: Oil Pressure Range: 80-260 Bar Oil Flow Range: 70-150 lpm Speed Range: 27-58 rpm Unit Height: 883mm Unit Diameter: 290mm Unit Weight: 162 ka **Hitch Options:** 

Single Pin Hitch Double Pin Hitch Cradle Hitch

Optional Extras: 2 Way Valve Output Shaft: 75mm Square

HARD

5.3M

5.3M

4.9M

4.9M

4.9M

4.1M

4.1M

3.2M



Single Pin Hitch



Double Pin Hitch



75mm Square



2 Way Valve Converts single acting hammer circuit into 2 Way auxiliary flow





**Double Pin** Cradle Hitch



#### **EXCAVATORS 8 - 13 T**

#### **S6 AUGERS** 150mm-1M Dia

Torque Range: 3,998-11,995 Nm Oil Pressure Range: 80-240 Bar Oil Flow Range: 80-170 lpm 25-54 rpm Speed Range: Unit Height: 930mm **Unit Diameter:** 290mm Unit Weight: 172 kg Hitch Options: Single Pin Hitch

Double Pin Hitch Cradle Hitch

Optional Extras: Pressure Relief Valve

2 Way Valve

Output Shaft Std: 75mm Square



Single Pin Hitch



Double Pin Hitch



Square





**Double Pin** 

Cradle Hitch

AUGER

DIA

(mm)

150

200

225

250

300

350

400

450

500

600

800

900

1000

1200

7.5M

7.5M

7M

7M

7M

6M

6M

5.5M

5M

4.5M

DRILLING PERFORMANCE\*

잍

GUIDE



**EXCAVATORS 10 - 15 T** 

#### **S6 AUGERS** 150mm-1.2M Dia

5,024-15,071 Nm Torque Range: Oil Pressure Range: 80-240 Bar 80-170 lpm Oil Flow Range: 20-43 rpm Speed Range: Unit Height: 930mm Unit Diameter: 290mm Unit Weight: 173 ka Single Pin Hitch Hitch Options:

**Double Pin Hitch** Cradle Hitch

Optional Extras: Pressure Relief Valve

2 Way Valve

Output Shaft Std: 75mm Square



HARD

6.1M

5.7M

5.7M

5.7M

4.9M

4.9M

4.5M

4.1M

3.7M

Single Pin Hitch

DRILLING DEPTH IN METRES\*\*

MEDIUM

6.8M

6.8M

6.3M

6.3M

6.3M

5.4M

5.4M

5M

4.5M

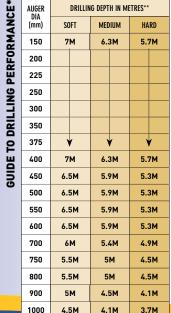
4.1M



2 Way Valve Converts single acting hammer circuit into 2 Way auxiliary flow



**Bolt On Pressure** Relief Valve



2 Way Valve Converts single acting hammer circuit into 2 Way auxiliary flow



<sup>\*</sup>These charts have been created as a guide only. Actual performance figures may differ.

<sup>\*\*</sup> The data shown has been obtained, by Auger Torque, in a controlled environment. Auger Torque cannot quarantee that this environment can be replicated and as such cannot accept liability if these figures cannot be achieved.

<sup>\*\*\*</sup>Any data or specification contained within this documentation may be subject to change without prior notification. For further information please contact your authorised Auger Torque distributor



#### **AUGER SUMMARY**

Full technical details of Augers, Extensions and Wear Parts can be found in the Auger section of this brochure.

#### **S6 AUGERS**

Auger Torque S6 Augers feature extra long flighted sections of shallow pitch flights. **Earth, Tungsten** and **Rock** variations are available.

Available in the following diameters:

150mm	300mm	500mm	900mr
200mm	350mm	600mm	1M
225mm	400mm	750mm	1.2M
250mm	450mm	800mm	

#### **S6 EXTENSIONS**

Available in the following lengths:

1.5M 2M 2.5M 3M

## **S6 TELESCOPIC**

Available in the following lengths:

1.5M 2M





DON'T LEAVE YOUR TEETH DOWN THE HOLE!



Augers shown feature Shock Lock™ Toothholders. Rock Teeth Augers are also available.

# S6 AUGERS

**EXCAVATORS & BACKHOES FROM 8 - 22 T** 

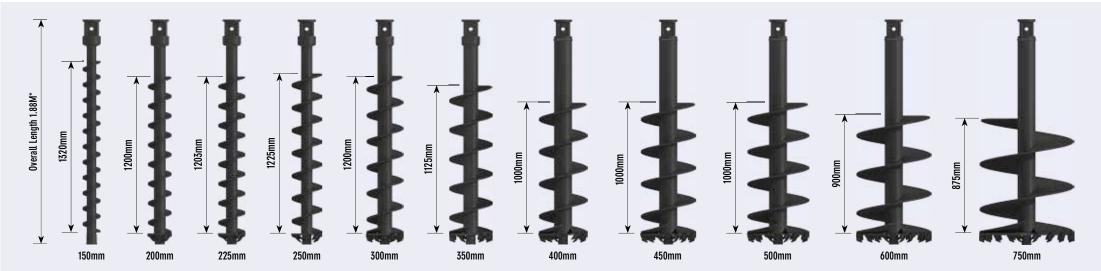
#### **STANDARD HUB OPTION**





With our patented **Shock Lock<sup>TM</sup>** Tooth Locking System tooth loss is now a thing of the past. Using the **Shock Lock<sup>TM</sup>** pin and rubber insert in our unique **Shock Lock<sup>TM</sup>** tooth holders ensures your Auger teeth are safely locked in place and protected against shock fractures.

Replacing worn teeth is a breeze with this system, simply knock out the old pin with a standard hole punch and the tooth will slide out of the holder with ease. Acclaimed as the best system on the market you will never need to worry about fitting spare teeth due to loss again.



Earth Drill 10 000

Earth Drill 12 000MAX
Earth Drill 15 000MAX
Earth Drill 20 000MAX

Earth Drill 25 000MAX

#### **EARTH WEAR PARTS**



\$5/6 Earth Pilot 33-9205-KIT

S5/6 Shock Lock™ **Earth Tooth** 33-9126-KIT

## **TUNGSTEN WEAR PARTS**



S5/6 Tungsten Pilot 33-9206-KIT



S5/6 Shock Lock™ **Tungsten Tooth** 33-9127-KIT

700mm

#### **ROCK WEAR PARTS**



**S5/6 S5/6 Rock Pilot Rock Tooth** 33-9207-KIT 33-9107

# **EXTRAS**



Pin & Clip 57/75 Square 30-0002-KIT

600mm



S5/6 Shock Lock™ Tooth Holder 33-1011

1.2M

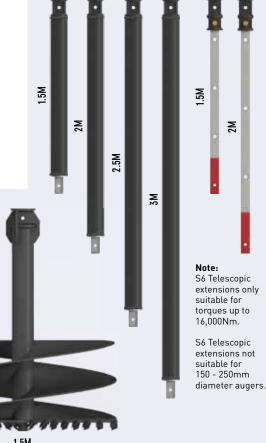
All the Augers above are shown with **Shock Lock**<sup>TM</sup> Tooth Holders.

Rock Teeth require a Rock Tooth

version of the Auger.



S5/6 Rock S5/6 Drive Socket **Tooth Holder** 1 3/4" Hex 33-1013 33-4103



**S6 EXTENSIONS** 

extensions only

**S6 TELESCOPIC** 

extensions not 150 - 250mm

## 1.5M

Augers of a larger diameter and length can be manufactured for use with these Earth Drills, but technical advice is required. Call one of our main offices for more details.



## **WEAR PARTS FOR GROUND CONDITIONS**

800mm

# EARTH (Shock Lock™)

900mm

Best suited to soft grounds like earth and clay.

#### TUNGSTEN (Shock Lock™)

Best used in dry, hard or medium ground conditions where floating rocks may be encountered. The perfect all-rounder if you are not sure about what you might encounter.

#### ROCK (Taper Lock)

For very hard ground and tarmac where extra cutting is needed and high wear is expected. Most effective on machines with high down pressure.

# **Alignment Monitor**

Perfect for Auger and Screw Pile applications, the Auger Torque Alignment Monitor is the essential tool for ensuring your application is precise and quick.

Not restricted to parent machine size, the Alignment Monitor is easy to install. With universal mounting of both the alignment sensor and user display, the sensor is fixed to the top of your existing earth drill. The bright colour display is mounted inside the operators cab in a convenient location. Plug the power lead into the 12/24V power socket, and you're good to go.

The Alignment Monitor has 4 sensitivity settings from 1 to 5° increments, allowing you to adjust to suit the application.

Now that the operator can see the alignment in all directions, there is no need for additional operatives. Perfectly aligned installations are now a one man operation.

# **FEATURES**

- O Plug and play capability
- O Alignment display easily installed in operator cab
- O A compact, bright colour interface
- O Alignment sensor fits to your existing earth drill
- O Sensitivity adjustment to suit the application
- O IP54 rated suitable for use in all weathers
- O 12-24V operating range
- O One man operation



