

PRODUCT GUIDE

ENGLISH

AUGER TORQUE EUROPE LTD

ISSUE 13-1





A Customer-Driven Global Company

Established in Europe in 1998, Auger Torque has created a new standard in the Earth Drill and Trencher Attachment market by putting you, the customer, at the centre of everything we do.

In 2005, after surveying the market carefully, we released a new range of innovative products, designed to provide unrivalled reliability and cost effective operation.

Auger Torque is proud to have become part of the Kinshofer Group of companies in 2015. With the backing of the German attachments giant Auger Torque has since enjoyed even greater growth in all areas of its business operations.

Auger Torque's five manufacturing bases around the globe are busy satisfying the ever-growing demand for high-quality products in over seventy countries and on all seven continents.

Auger Torque - A manufacturing company with Global distribution and dealer networks.



INDEX

EARTH DRILLS8
AUGERS & WEAR PARTS26
TCH AUGER RANGE36
TRUCK CRANES & ROPE WIND HITCH
XHT SCREW PILE TORQUE HEADS40
ALIGNMENT MONITOR44
TORQUE MONITOR45
TRENCHERS46
SWEEPER BROOMS
HEDGE TRIMMERS53
PALLET FORKS54
MIXER BOWLS55
STUMP PLANERS56
LOG SPLITTER58



Innovation and Special Features



Robust Construction

DURABILITY

- O Manufactured from high grade materials and precision engineered components
- O Designed to withstand extreme working conditions
- O High grade synthetic gear oil used for extra protection and long service life



Planetary Gearbox

POWER

- O Designed, manufactured and assembled by Auger Torque
- O Torque amplified
- O High efficiency
- O Extreme durability



Non-Dislodgement Shaft

SECURITY

- O Unique design
- O Single piece drive shaft
- O Lifetime warranty against shaft dislodgement



Shallow Pitch Flights

EFFICIENCY

- O Piling industry technology
- O Holds earth on flights on removal
- O Most efficient ratio between quantity of earth removed and speed of operation



Pilot Extensions

ACCURACY

- O Allows an auger to hold its axis accurately in tough ground conditions
- O Improves performance on sloping ground
- O Simple fitting



Telescopic Extensions

ADAPTABILITY

- O Improves efficiency for deep hole drilling
- O Innovative design significantly reduces swap-over time
- O Easy adjustment to 3 heights
- O Available for S5, S6 and PA augers

Constant Spiral Cut

IMPROVED PRODUCTIVITY

- O Fresh cut every revolution
- O Tooth holders angled to direct spoil onto auger flights efficiently
- O Spoil broken up thoroughly
- O Avoids clogging



Pilots

TOUGHNESS & ACCURACY

- O Earth, Tungsten, Extra Dig and Rock Pilots
- O Tough forged construction
- O Easy fitting



Designed for Your Environment

EARTH DRILLS

Applications include:

- O Fencing
- O Landscaping
- O Tree planting
- O Well boring
- O Foundation piles
- O Screw pile installations
- O Ground source heat pumps
- O Pole and mast installations
- O Road signage
- O Sound barriers
- O Exploration and research

TRENCHERS

Applications include:

- O Drainage
- O Irrigation
- O Ground source heat pumps
- O Fibre optic installations
- O Electric cable installations
- O Narrow strip foundations
- O Gas and water piping



Our products incorporate many development features. The trench cleaner on our Trencher Attachments ensures a good clean cut with no residual spoil.

At Auger Torque we realise that one of the best ways to continually improve our extensive range of quality attachments is to not only listen to customer feedback but to put practical ideas into production. This policy of direct customer involvement has given us the reputation of being the specialists in the trenching and auger drive industry world-wide.





New products featuring the latest technology ensure that we are able to maximise your efficiency.



Quality is at the forefront of our philosophy.



Our R&D Test Facility puts our attachments through rigorous test procedures that exceed real-life demands.



All of our gearboxes use precision engineered components.



EARTH DRILLS

Features of our Earth Drills

FORGED HOOD EARS

Standard with all Earth Drills in areas that we know will take a lot of strain. All hood pins are locked for extra safety making it impossible for the hood to detach from your hitch.

HOSE & COUPLER OPTIONS

All Earth Drills come standard with high quality hoses and couplers (excludes larger units).

HIGH QUALITY HYDRAULIC MOTORS

Auger Torque's huge buying power means we work closely with high quality suppliers to develop the most reliable attachments available on the market today.

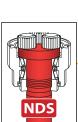
EPICYCLIC GEARBOX


Torque is amplified by using the unique Auger Torque planetary gearbox. This system allows the motors output torque to be multiplied with extreme efficiency as well as ensuring the durability and reliability you need.

NON-DISLODGEMENT SHAFT

Unique to Auger Torque, the Non-Dislodgement Shaft is a single piece drive shaft assembled top down and locked into the Earth Drill housing. This design guarantees that the shaft will never fall out, making for a safer work environment, not only for the operator but also any surrounding workers, a MUST-HAVE FEATURE for any safety conscious company.









[200 Earth Drill

MICRO EXCAVATORS 0.75 - 1 T

S2 AUGERS 100mm-300mm Dia

Torque Range: 189-1,164 Nm Oil Pressure Range: 30-185 Bar

Oil Flow Range: 15-32 lpm Speed Range: 38-81 rpm Unit Height: 450mm Unit Diameter: 168mm

Output Shaft Std: 50mm Round

Unit Weight:

Stihl

35 ka



Single Pin Hitch



50mm Stihl Round Coupling

DRILLING PERFORMANCE*

The Output Shaft on the 1200 Earth Drill can accept the Stihl coupling directly to the shaft.

AUGER DIA	DRILLING DEP	TH METRES**		
(mm)	SOFT	MEDIUM		
100	0.9M	0.9M		
150				
200	*	Y		
225	0.9M	0.9M		
250	0.9M	0.9M		
300	0.9M	0.9M		

- *These charts have been created as a guide only. Actual performance figures may differ.
- ** The data shown has been obtained, by Auger Torque, in a controlled environment. Auger Torque cannot guarantee that this environment can be replicated and as such cannot accept liability if these figures cannot be achieved.
- ***Any data or specification contained within this documentation may be subject to change without prior notification.

 For further information please contact your authorised Auger Torque distributor.

AUGER SUMMARY

Full technical details of Augers, Extensions and Wear Parts can be found in the Auger Specifications book.


S2 AUGERS

Auger Torque S2 Augers feature extra long flighted sections of shallow pitch flights. The Augers are fitted with **Earth Teeth** and an **Earth Pilot**.

Available in the following diameters:

 100mm
 200mm
 250mm

 150mm
 225mm
 300mm





** Auger lengths stated include fitted wear parts.









Double Pin Hitch



Double Pin Cradle Hitch

¥.	AUGER	DRILLING DEPTH IN METRES**					
PERFORMANCE*	DIA (mm)	SOFT	MEDIUM	HARD			
RM	100	2M	1.8M	1.6M			
₹.	150	2M	1.8M	1.6M			
PEF	200	1.8M	1.6M	1.4M			
	225	1.8M	1.6M	1.4M			
Ξ	250	1.5M	1.4M	1.3M			
JRI	300	1.5M	1.4M	1.3M			
0	350	1.5M	1.4M	1.3M			
DE .	400	1.2M	1.1M	1M			
GUIDE TO DRILLING							



MINI EXCAVATORS 1 - 2 T

S4 AUGERS 100mm-400mm Dia

Torque Range: 511-1,496 Nm Oil Pressure Range: 70-205 Bar Oil Flow Range: 20-45 lpm Speed Range: 44-98 rpm Unit Height: 585 mm **Unit Diameter:** 200 mm Unit Weight: 46 ka

Hitch Options: Single Pin Hitch

Double Pin Hitch Cradle Hitch

Output Shaft: 65mm Round (Output Shaft adaptors available)



Round







Double Pin Hitch



Double Pin Cradle Hitch

)E *	AUGER		DRILLIN	G DEPTH IN METRES**			
PERFORMANCE*	DIA (mm)	SOFT		MEDIUM		HARD	
Z	100	2.:	2 M	2M		1.8M	
₹.	150						
PEF	200						
	225						
Ξ	250	1	1	\		\	
DRI	300	2.:	2M	2M		1.8M	
101	350	2M		1.8M		1.6M	
DE '	400	1.5M		1.4M		1.3M	
GUIDE TO DRILLING	450	1.2M		1.1M		1M	



MINI EXCAVATORS 1 - 2.5 T

S4 AUGERS 100mm-450mm Dia

Torque Range: 639-2.190 Nm Oil Pressure Range: 70-240 Bar Oil Flow Range: 25-57 lpm Speed Range: 43-99 rpm Unit Height: 585 mm **Unit Diameter:** 200 mm

47 ka Unit Weight: **Hitch Options:** Single Pin Hitch

> **Double Pin Hitch** Cradle Hitch

Output Shaft: 65mm Round (Output Shaft adaptors available)



65mm Round



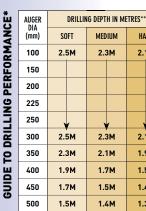




Double Pin Hitch









MINI EXCAVATORS 1.5 - 3 T

S4 AUGERS 100mm-500mm Dia

Torque Range: 830-2.847 Nm Oil Pressure Range: 70-240 Bar Oil Flow Range: 27-65 lpm Speed Range: 36-87 rpm

Unit Height: 585 mm Unit Diameter: 200 mm 48 ka Unit Weight:

Hitch Options: Single Pin Hitch

> **Double Pin Hitch** Cradle Hitch

Output Shaft: 65mm Round (Output Shaft adaptors available)



65mm Round

HARD

2.1M

2.1M

1.9M

1.5M

1.4M

1.3M





Double Pin Hitch



Double Pin Cradle Hitch

PERFORMANCE

DRILLING

2 GUIDE

600

1.8M



MINI EXCAVATORS 2 - 4 T

S4 AUGERS 100mm-600mm Dia

Torque Range: 959-2,877 Nm Oil Pressure Range: 80-240 Bar

Oil Flow Range: 27-75 lpm Speed Range: 36-100 rpm Unit Height: 665mm **Unit Diameter:** 244mm Unit Weight: 71 ka

Hitch Options: Single Pin Hitch

> Double Pin Hitch Cradle Hitch

Output Shaf: 65mm Round (Output Shaft adaptors available)



65mm Round

DRILLING DEPTH IN METRES** (mm) HARD 100 3M 2.7M 2.4M 150 200 350 400 2.7M 2.4M 3M 2.3M 450 2.6M 2.1M 500 2.3M 2.1M 1.9M

1.6M

1.4M

^{*}These charts have been created as a guide only. Actual performance figures may differ

^{**} The data shown has been obtained, by Auger Torque, in a controlled environment. Auger Torque cannot quarantee that this environment can be replicated and as such cannot accept liability if these figures cannot be achieved.

^{***}Any data or specification contained within this documentation may be subject to change without prior notification. For further information please contact your authorised Auger Torque distributor



ш

Single Pin Hitch



Double Pin Hitch



65mm Round

Double Pin Cradle Hitch

)E*	AUGER DIA	DRILLING DEPTH IN METRES**						
ANG	(mm)	SC)FT	MEI	NUM	НА	RD	
RM	100	3	М	2.7M		2.4M		
FO	150							
PER	200							
5	225							
Ξ	250							
RII	300							
10	350							
GUIDE TO DRILLING PERFORMANCE*	400							
ij	450							
0	500	,	,	,		,	,	
	600	2.	9M	2.	6M	2.:	3M	
	750	1.	вм	1.	6M	1.4	4M	



MINI EXCAVATORS 2.5 - 4.5 T

S4 AUGERS 100mm-750mm Dia

Torque Range: 1,205-3,614 Nm Oil Pressure Range: 80-240 Bar

Oil Flow Range: 40-85 tpm Speed Range: 42-90 rpm Unit Height: 665mm Unit Diameter: 244mm Unit Weight: 73 kg

Hitch Options: Single Pin Hitch

Double Pin Hitch Cradle Hitch

Output Shaft: 65mm Round (Output Shaft adaptors available)



Double Pin Cradle Hitch

*	AUGER DIA	DRILLING DEPTH IN METRES**						
Ž	(mm)	SOFT	ī	MEC	NUI	НА	RD	
Σ	100	4M		3.6M		3.2M		
<u>F</u>	150							
PER	200							
5	225							
GUIDE TO DRILLING PERFORMANCE*	250							
풀	300							
5	350							
Ä	400							
5	450							
9	500	\downarrow		,	,	,	,	
	600	4M		3.	6M	3.2M		
	750	2.5	1	2.3M		2.1M		
	800	2M		1.8	вм	1.6M		
	900	1.5	1	1.4	4M	1.3M		



MINI EXCAVATORS 3 - 5 T

S4 AUGERS 100mm-900mm Dia

Torque Range: 1,500-4,499 Nm Oil Pressure Range: 80-240 Bar

Oil Flow Range: 50-95 lpm Speed Range: 43-81 rpm Unit Height: 665mm Unit Diameter: 244mm Unit Weight: 75 kg

Hitch Options: Single Pin Hitch

Double Pin Hitch Cradle Hitch

Output Shaft: 65mm Round
(Output Shaft adaptors available)



65mm Round

D 11 D 0 11 113 1

Double Pin Hitch

4500 pada no

AUGER SUMMARY

Full technical details of Augers, Extensions and Wear Parts can be found in the Auger section of this brochure.

S4 AUGERS

Auger Torque S4 Augers feature extra long flighted sections of shallow pitch flights. **Earth, Tungsten** and **Extra Dig** variations are available.

Available in the following diameters:

100mm	300mm	600mm
100mm	300111111	OUUIIIIII
150mm	375mm	750mm
200mm	400mm	800mm
225mm	450mm	900mm
250mm	500mm	

S4 EXTENSIONS

S4 Auger Extensions are available in the following lengths:

500mm

1M

(other lengths on request)





DON'T LEAVE YOUR TEETH DOWN THE HOLE!



^{**} Auger lengths stated include fitted wear parts.





4 Way Swing Frame



2 Way Swing Frame

65mm

Round

SOFT

2M

1.8M

1.8M

1.5M

1.5M

1.5M

1.2M

AUGER

DIA

(mm)

100

150

200

225

250

300

400

DRILLING DEPTH IN METRES**

MFDIIIM

1.8M

1.8M

1.6M

1.6M

1.4M

1.4M

1.4M

1.1M

HARD

1.6M

1.6M

1.4M

1.4M

1.3M

1.3M

1.3M



MINI LOADERS


S4 AUGERS 100mm-400mm Dia

511-1,496 Nm Torque Range: Oil Pressure Range: 70-205 Bar 20-45 lpm Oil Flow Range: Speed Range: 44-98 rpm Unit Height: 406 mm Unit Width: 205 mm Unit Weight: 38 ka Mounting Frame: 2 Way Swing

Output Shaft Std: 65mm Round

4 Way Swing





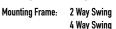


Earth Drill

MINI LOADERS **S4 AUGERS**

100mm-450mm Dia





Output Shaft Std: 65mm Round (Output Shaft adaptors available)



4 Way Swing Frame

65mm

*	AUGER		DRILLIN	IG DEPTH IN METRES**			
Ž	DIA (mm)	SOFT		MED	IUM	HARD	
Σ	100	2.2M		2M		1.8M	
<u>F</u>	150						
Ä	200						
5	225						
3	250	,	1	1	1	1	1
₹	300	2.	2M	2M		1.8M	
5	350	2M		1.8M		1.6M	
UIDE TO DRILLING PERFORMANCE*	400	1.5M		1.4	4M	1.3M	
5	450	1.	2M	1.1M		1M	



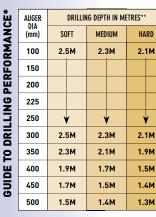
4 Way Swing Frame







Round







SKIDSTEER LOADERS **LOW FLOW UP TO 50 HP**

S4 AUGERS 100-600mm Dia

Torque Range: 959-2,877 Nm Oil Pressure Range: 80-240 Bar Oil Flow Range: 27-75 lpm Speed Range: 36-100 rpm

Unit Height: 665mm Unit Diameter: 244mm Unit Weight: 71 kg

Fixed Centre Cradle Mounting Frame: Side Shift Cradle

Output Shaft Std: 65mm Round





MINI LOADERS

100mm-500mm Dia

Oil Pressure Range: 70-240 Bar

Mounting Frame: 2 Way Swing

Output Shaft Std: 65mm Round

(Output Shaft adaptors available)

830-2,847 Nm

27-65 lpm

36-87 rpm

465 mm

205 mm

4 Way Swing

40 ka

S4 AUGERS

Torque Range:

Oil Flow Range:

Speed Range:

Unit Height:

Unit Width:

Unit Weight:



Side Shift Frame

*	AUGER DIA	DRILLING DEPTH IN METRES**						
Ž	(mm)	SC)FT	MEDIUM		HARD		
Σ	100	3M		2.7M		2.4M		
<u>6</u>	150							
Ä	200							
9	225							
Ę	250							
를	300							
GUIDE TO DRILLING PERFORMANCE*	350	,	,	,		,	,	
Ē	400	3M		2.7M		2.4M		
5	450	2.	6M	2.3M		2.1M		
9	500	2.	3М	2.1M		1.9M		
	600	1.	вм	1.6M		1.4M		





^{**} The data shown has been obtained, by Auger Torque, in a controlled environment. Auger Torque cannot guarantee that this environment can be replicated and as such cannot accept liability if these figures cannot be achieved.

PERFORMANCE*

DRILLING

은 350

^{***}Any data or specification contained within this documentation may be subject to change without prior notification. For further information please contact your authorised Auger Torque distributor





SKIDSTEER LOADERS **LOW FLOW UP TO 65 HP**

S4 AUGERS 100mm-750mm Dia

1,205-3,614 Nm Torque Range: Oil Pressure Range: 80-240 Bar Oil Flow Range: 40-85 lpm

Speed Range: 42-90 rpm Unit Heiaht: 665mm Unit Diameter: 244mm Unit Weight: 73 kg

Mounting Frame: Fixed Centre Cradle Side Shift Cradle

Output Shaft Std: 65mm Round (Output Shaft adaptors available)





Round

AUGER	DRILLING DEPTH IN METRES**					
(mm)	SOFT		MED	IUM	HARD	
100	3M		2.7M		2.4M	
150						
200						
225						
250						
300						
350						
400						
450						
500	\downarrow		,	,	,	,
600	2.9M		2.6M		2.3M	
750	1.8M		1.6	6 M	1.4	4M
	DIA (mm) 100 150 200 225 250 300 350 400 450 500	DIA (mm) SOFT 100 3M 150 200 225 250 300 350 400 450 500 600 2.9M	DIA (mm) SOFT 100 3M 150 200 225 250 300 350 400 450 500 4600 2.9M	DIA (mm) SOFT MED 100 3M 2.1 150 200 225 250 300 350 400 450 500 600 2.9M 2.1	DIA (mm) SOFT MEDIUM 100 3M 2.7M 150	DIA (mm) SOFT MEDIUM HA 100 3M 2.7M 2.4 150 200 225 250 300 350 400 450 500 4600 2.9M 2.6M 2.3





SKIDSTEER LOADERS **LOW FLOW UP TO 80 HP**

S4 AUGERS 100mm-900mm Dia

1.500-4.499 Nm Torque Range: Oil Pressure Range: 80-240 Bar

Oil Flow Range: 50-95 lpm Speed Range: 43-81 rpm Unit Height: 665mm Unit Diameter: 244mm Unit Weight: 75 kg

Mounting Frame: Fixed Centre Cradle Side Shift Cradle

Output Shaft Std: 65mm Round (Output Shaft adaptors available)





*	AUGER DIA	DRILLING DEPTH IN METRES**					
Ž	(mm)	SC)FT	MEDIUM		HARD	
Σ	100	4	М	3.	6M	3.:	2M
E.	150						
PER	200						
9	225						
5	250						
GUIDE TO DRILLING PERFORMANCE*	300						
5	375						
Ē	400						
5	450						
J	500						
	600	4	м	3.	6M	3.:	2M
	750	2.	ęм	2.¥M		2. Y M	
	800	2	М	1.	8M	1.0	6 M
	900	1.	5M	1.	4M	1.3	3 M

AUGER SUMMARY

Full technical details of Augers, Extensions and Wear Parts can be found in the Auger section of this brochure.

S4 AUGERS

Auger Torque S4 Augers feature extra long flighted sections of shallow pitch flights. Earth, Tungsten and Extra Dig variations are available.

Available in the following diameters:

100mm	300mm	600mm
150mm	375mm	750mm
200mm	400mm	800mm
225mm	450mm	900mm
250mm	500mm	

S4 EXTENSIONS

S4 Auger Extensions are available in the following lengths:

500mm

(other lengths on request)





DON'T LEAVE YOUR TEETH DOWN THE HOLE!







Rope Wind Hitch

3000TC

TRUCK CRANES TO 9 T / METRE

S4 AUGERS 100mm-600mm Dia

 Torque Range:
 959-3,116 Nm

 Oil Pressure Range:
 80-260 Bar

 Oil Flow Range:
 5-35 lpm

 Speed Range:
 7-46 rpm

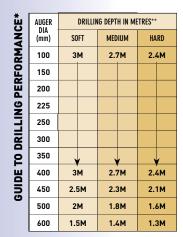
Unit Height: 665mm Unit Diameter: 244mm Unit Weight: 73 kg

Hitch: Rope Wind Hitch
Output Shaft Std: 65mm Round
(Output Shaft adaptors available)

Value on an august



65mm Round





Rope Wind Hitch



TRUCK CRANES TO 15 T / METRE

S5 AUGERS 150-800mm Dia

Torque Range: 1,685-5,477 Nm Oil Pressure Range: 80-260 Bar

Oil Flow Range: 15–50 lpm Speed Range: 11–38 rpm Unit Height: 780 mm Unit Diameter: 269 mm Unit Weight: 108 kg

Hitch: Rope Wind Hitch
Output Shaft Std: 75mm Square
(Output Shaft adaptors available)



75mm Square

¥	AUGER		DRILLIN	IG DEPT	H IN ME	TRES**	,
NC	DIA (mm)	SC)FT	MED	NUI	НА	IRD
₹W	150	4	М	3.	6M	3.:	2M
FOF	200						
ER	225						
G P	250						
L	300						
RIL	350						
0 D	400						
GUIDE TO DRILLING PERFORMANCE*	450						
UID	500	,	,	,	,	,	,
G	600	4	M	3.	6M	3.:	т 2М
	750	3	М	2.	7M	2.	4M
	800	2.	5M	2.3	3M	2.	1M



Rope Wind Hitch



TRUCK CRANES 9-18 T / METRE

S5 AUGERS 150mm-1M Dia

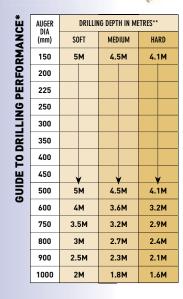
Torque Range: 2,098-6,819 Nm Oil Pressure Range: 80-260 Bar

Oil Flow Range: 15-50 lpm Speed Range: 9-30 rpm Unit Height: 780 mm Unit Diameter: 269 mm Unit Weight: 110 kg

Hitch: Rope Wind Hitch
Output Shaft Std: 75mm Square
(Output Shaft adaptors available)









^{*}These charts have been created as a guide only. Actual performance figures may differ.

^{**} The data shown has been obtained, by Auger Torque, in a controlled environment. Auger Torque cannot guarantee that this environment can be replicated and as such cannot accept liability if these figures cannot be achieved.

^{***}Any data or specification contained within this documentation may be subject to change without prior notification. For further information please contact your authorised Auger Torque distributor.

AUGER SUMMARY

Full technical details of Augers, Extensions and Wear Parts can be found in the Auger section of this brochure.

S4 AUGERS FOR THE 3000TC

Auger Torque S4 Augers feature extra long flighted sections of shallow pitch flights. **Earth, Tungsten** and **Extra Dig** variations are available.

Available in the following diameters:

100mm	250mm	450mm
150mm	300mm	500mm
200mm	350mm	600mm
225mm	400mm	

S4 EXTENSIONS

S4 Auger Extensions are available in the following lengths:

500mm 1M

(other lengths on request)



^{**} Auger lengths stated include fitted wear parts.

S5 AUGERS FOR THE 5500TC AND 7000TC

Auger Torque S5 Augers feature extra long flighted sections of shallow pitch flights. **Earth, Tungsten** and **Rock** variations are available.

Available in the following diameters:

		•
150mm	350mm	750mm
200mm	400mm	800mm
225mm	450mm	900mm
250mm	500mm	1M
300mm	600mm	

S5 EXTENSIONS

Available in the following lengths:

1M 1.5M

S5 TELESCOPIC

Available in the following lengths:

1.5M 2M






Augers shown feature Shock Lock™ Toothholders. Rock Teeth Augers are also available.





Single Pin Hitch **Cradle Hitch**









2 Way Valve Converts single acting hammer circuit into 2 Way auxiliary flow



EXCAVATORS 4.5 - 6 T

S5 AUGERS 150mm-750mm Dia

1,685-5,477 Nm Torque Range: Oil Pressure Range: 80-260 Bar Oil Flow Range: 40-115 lpm 30-87 rpm Speed Range: Unit Height: 780mm Unit Diameter: 269mm Unit Weight: 108 ka

Single Pin Hitch Hitch Options:

Double Pin Hitch Cradle Hitch

Optional Extras: 2 Way Valve Output Shaft Std: 75mm Square

(Output Shaft adaptors available)



Double Pin Hitch



Single Pin Hitch

ordate filter onigto i in filteri							
)E*	AUGER DIA	D	RILLIN	G DEPT	H IN M	ETRES	**
ANG	(mm)	SC	FT	MED	NUI	НА	RD
RM	150	5	М	4.	5M	4.	1M
FO	200						
PER	225						
9	250						
\exists	300						
R	350						
101	400						
GUIDE TO DRILLING PERFORMANCE*	450	,	,	,	,	,	,
ij	500	5	М	4.	5 M	4.	IM
9	600	4	М	3.	6 M	3.2	2 M
	750	3.	5 M	3.:	2 M	2.9	ЭМ
	800	3	М	2.	7M	2.4	4M
	900	2.	5M	2.:	3M	2.	1M



Square



2 Way Valve Converts single acting hammer circuit into 2 Way auxiliary flow



EXCAVATORS 5 - 7 T BACKHOES

S5 AUGERS 150mm-900mm Dia

2.133-6.931 Nm Torque Range: Oil Pressure Range: 80-260 Bar Oil Flow Range: 60-135 lpm 36-81 rpm Speed Range:

Unit Height: 780mm Unit Diameter: 269mm 112 kg Unit Weight:

Hitch Options: Single Pin Hitch

> Double Pin Hitch Cradle Hitch

2 Way Valve Optional Extras: Output Shaft Std: 75mm Square (Output Shaft adaptors available)

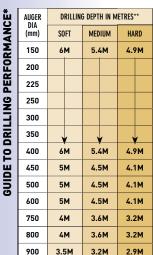




Double Pin Hitch



Cradle Hitch Single Pin Hitch



1000

1200

3.5M

3M

3.2M

2.7M

2.9M

2.4M



EXCAVATORS 6 - 8 T BACKHOES

S5 AUGERS 150mm-1.2M Dia

2.717-8.152 Nm Torque Range: Oil Pressure Range: 80-240 Bar Oil Flow Range: 70-150 lpm 33-70 rpm Speed Range:

Unit Heiaht: 780mm 269mm Unit Diameter: Unit Weight: 116 kg

Single Pin Hitch Hitch Options:

Double Pin Hitch Cradle Hitch

Optional Extras: 2 Way Valve Output Shaft Std: 75mm Square

(Output Shaft adaptors available)



Square



2 Way Valve Converts single acting hammer circuit into 2 Way auxiliary flow



^{*}These charts have been created as a guide only. Actual performance figures may differ. ** The data shown has been obtained, by Auger Torque, in a controlled environment. Auger Torque cannot guarantee that this environment can be replicated and as such cannot accept liability if these figures cannot be achieved.

^{***}Any data or specification contained within this documentation may be subject to change without prior notification. For further information please contact your authorised Auger Torque distributor



AUGER SUMMARY

Full technical details of Augers, Extensions and Wear Parts can be found in the Auger section of this brochure.

S5 AUGERS

Auger Torque S5 Augers feature extra long flighted sections of shallow pitch flights. **Earth, Tungsten** and **Rock** variations are available.

Available in the following diameters:

150mm	350mm	750mm
200mm	400mm	800mm
225mm	450mm	900mm
250mm	500mm	1M
300mm	600mm	1.2M

S5 EXTENSIONS


Available in the following lengths:

1M 1.5M 2M

S5 TELESCOPIC

Available in the following lengths:

1.5M 2M





DON'T LEAVE YOUR TEETH DOWN THE HOLE!



Augers shown feature Shock Lock™ Toothholders. Rock Teeth Augers are also available.





SKIDSTEER LOADERS HIGH FLOW UP TO 100 HP

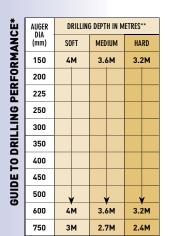
TELEHANDLERS 4.5 - 7 T

S5 AUGERS 150mm-750mm Dia

Torque Range: 1.685-5.477 Nm Oil Pressure Range: 80-260 Bar 40-115 lpm Oil Flow Range: Speed Range: 30-87 rpm Unit Height: 780mm Unit Diameter: 269mm Unit Weight: 108 kg

Fixed Centre Cradle Mounting Frame: Side Shift Cradle

Output Shaft Std: 75mm Square (Output Shaft adaptors available)









SKIDSTEER LOADERS HIGH FLOW UP TO 135 LPM

TELEHANDLERS 5 - 8 T

S5 AUGERS 150mm-900mm Dia

Torque Range: 2.133-6.931 Nm Oil Pressure Range: 80-260 Bar 60-135 lpm Oil Flow Range: 36-81 rpm Speed Range: Unit Height: 780mm **Unit Diameter:** 269mm 112 kg Unit Weight:

Fixed Centre Cradle Mounting Frame:

Side Shift Cradle

Output Shaft Std: 75mm Square (Output Shaft adaptors available)

GUIDE TO DRILLING PERFORMANCE*	AUGER DIA	D	RILLIN	G DEPT	H IN M	ETRES	**
Ž	(mm)	SC	FT	MED	IUM	НА	RD
Σ	150	5	М	4.	5М	4.	1M
<u></u>	200						
Ä	225						
9	250						
Ę	300						
를	350						
9	400						
<u></u>	450	,		,	,	,	,
<u></u>	500	5	M	4.	5M	4.	iM
9	600	4	М	3.6	5 M	3.2	2 M
	750	3.	5M	3.2	2 M	2.9	9М
	800	3	М	2.	7M	2.4	4M
	900	2.	5M	2.3	3M	2.	1M



Square



Bolt On Pressure Relief Valve





SKIDSTEER LOADERS HIGH FLOW UP TO 150 LPM

S5 AUGERS 150mm-1.2M Dia

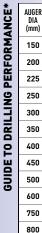
Torque Range: 2.717-8.152 Nm Oil Pressure Range: 80-240 Bar 70-150 lpm Oil Flow Range: Speed Range: 33-70 rpm Unit Height: 780mm Unit Diameter: 269mm

Mounting Frame: Fixed Centre Cradle

116 kg

Side Shift Cradle

Output Shaft Std: 75mm Square (Output Shaft adaptors available)





MEDIUM

5.4M

5.4M

4.5M

4.5M

4.5M

3.6M

3.6M

3.2M

3.2M

2.7M

4.9M

4.1M

4.1M

4.1M

3.2M

3.2M

2.9M

2.9M

6M

6M

5M

5M

4M

3.5M

3.5M

3M

900

1000 1200 Unit Weight:



Bolt On Pressure Relief Valve

^{*}These charts have been created as a guide only. Actual performance figures may differ.

^{**} The data shown has been obtained, by Auger Torque, in a controlled environment. Auger Torque cannot guarantee that this environment can be replicated and as such cannot accept liability if these figures cannot be achieved.

^{***}Any data or specification contained within this documentation may be subject to change without prior notification. For further information please contact your authorised Auger Torque distributor



AUGER SUMMARY

Full technical details of Augers, Extensions and Wear Parts can be found in the Auger section of this brochure.

S5 AUGERS

Auger Torque S5 Augers feature extra long flighted sections of shallow pitch flights. **Earth, Tungsten** and **Rock** variations are available.

Available in the following diameters:

150mm	350mm	750mm
200mm	400mm	800mm
225mm	450mm	900mm
250mm	500mm	1M
300mm	600mm	1.2M

S5 EXTENSIONS

Available in the following lengths:

1M 1.5M 2M

S5 TELESCOPIC

Available in the following lengths:

1.5M 2M





DON'T LEAVE YOUR TEETH DOWN THE HOLE!



Augers shown feature Shock Lock™ Toothholders. Rock Teeth Augers are also available.





Double Pin Cradle Hitch

SOFT

6.5M

6.5M

6M

6M

6M

5M

5M

4M

DRILLING DEPTH IN METRES**

MEDIUM

5.9M

5.4M

5.4M

5.4M

4.5M

4.5M

3.6M

AUGER DIA

(mm)

150

200

225

250

300

350

400

450

500

600

750

800

900

GUIDE TO DRILLING PERFORMANCE*



BACKHOES

S6 AUGERS 150mm-900mm Dia

3,281-10,662 Nm Torque Range: Oil Pressure Range: 80-260 Bar Oil Flow Range: 70-150 lpm Speed Range: 27-58 rpm Unit Height: 883mm Unit Diameter: 290mm Unit Weight: 162 ka

Single Pin Hitch **Hitch Options:** Double Pin Hitch

Cradle Hitch

Optional Extras: 2 Way Valve Output Shaft: 75mm Square

HARD

5.3M

5.3M

4.9M

4.9M

4.9M

4.1M

4.1M

3.2M



Single Pin Hitch



Double Pin Hitch



75mm Square



2 Way Valve Converts single acting hammer circuit into 2 Way auxiliary flow





Double Pin Cradle Hitch



EXCAVATORS 8 - 13 T

S6 AUGERS 150mm-1M Dia

Torque Range: 3,998-11,995 Nm Oil Pressure Range: 80-240 Bar Oil Flow Range: 80-170 lpm 25-54 rpm Speed Range: Unit Height: 930mm **Unit Diameter:** 290mm Unit Weight: 172 kg Hitch Options: Single Pin Hitch

Double Pin Hitch Cradle Hitch

Optional Extras: Pressure Relief Valve

2 Way Valve

Output Shaft Std: 75mm Square



Single Pin Hitch



Double Pin Hitch



Square



2 Way Valve



Double Pin

Cradle Hitch

AUGER

DIA

(mm)

150

200

225

250

300

350

400

450

500

600

800

900

1000

1200

7.5M

7.5M

7M

7M

7M

6M

6M

5.5M

5M

4.5M

DRILLING PERFORMANCE*

잍

GUIDE

EXCAVATORS 10 - 15 T

S6 AUGERS 150mm-1.2M Dia

5,024-15,071 Nm Torque Range: Oil Pressure Range: 80-240 Bar 80-170 lpm Oil Flow Range: 20-43 rpm Speed Range: Unit Height: 930mm Unit Diameter: 290mm Unit Weight: 173 ka

Single Pin Hitch Hitch Options:

Double Pin Hitch Cradle Hitch

Optional Extras: Pressure Relief Valve

2 Way Valve

Output Shaft Std: 75mm Square



HARD

Single Pin Hitch

DRILLING DEPTH IN METRES**

MEDIUM

6.8M

6.8M

6.3M

6.3M

6.3M

5.4M

5M

4.5M

4.1M

3.7M

6.1M 5.7M 5.7M 5.7M 4.9M 4.9M 4.5M 4.1M



Double Pin Hitch

75mm Square

2 Way Valve

Converts single

acting hammer

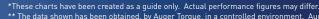
circuit into 2 Way

auxiliary flow

Bolt On Pressure Relief Valve



Converts single acting hammer circuit into 2 Way auxiliary flow



^{**} The data shown has been obtained, by Auger Torque, in a controlled environment. Auger Torque cannot quarantee that this environment can be replicated and as such cannot accept liability if these figures cannot be achieved.

^{***}Any data or specification contained within this documentation may be subject to change without prior notification. For further information please contact your authorised Auger Torque distributor



AUGER SUMMARY

Full technical details of Augers, Extensions and Wear Parts can be found in the Auger section of this brochure.

S6 AUGERS

Auger Torque S6 Augers feature extra long flighted sections of shallow pitch flights. **Earth, Tungsten** and **Rock** variations are available.

Available in the following diameters:

150mm	300mm	500mm	900mr
200mm	350mm	600mm	1M
225mm	400mm	750mm	1.2M
250mm	450mm	800mm	

S6 EXTENSIONS

Available in the following lengths:

1.5M 2M 2.5M 3M

S6 TELESCOPIC

Available in the following lengths:

1.5M 2M





DON'T LEAVE YOUR TEETH DOWN THE HOLE!



Augers shown feature Shock Lock™ Toothholders. Rock Teeth Augers are also available.





EXCAVATORS 13 - 20 T

S6 AUGERS 150mm-1.2M Dia

Torque Range: 13,043-19,564 Nm Oil Pressure Range: 160-240 Bar Oil Flow Range: 80-170 lpm

Speed Range: 16-33 rpm Unit Height: 1130mm 345mm Unit Diameter: Unit Weight: 268 kg

Hitch Options: Single Pin Hitch

> Double Pin Hitch Cradle Hitch

Optional Extras: Pressure Relief Valve

2 Way Valve

75mm Square Output Shaft:



CE*	AUGER		DRILLIN	IG DEPT	H IN ME	TRES**	
ANG	(mm)	SOFT		MEDIUM		HARD	
RM.	150	8.	5M	7.	7M	6.9M	
FO	200						
PER	225						
107	250						
Ξ	300						
RII	350	,	,	,	,	٠,	,
10	400	8.	5M	7.	7M	6.	9M
)E 1	450	8M		7.2M		6.5M	
GUIDE TO DRILLING PERFORMANCE*	500	8	М	7.:	2M	6.5M	
O							

7.2M

6.3M

5.9M

5.4M

6.5M

5.7M

5.3M

4.9M

4.5M





75mm Square



Bolt On Pressure Relief Valve

2 Way Valve Converts single acting hammer circuit into 2 Way

auxiliary flow

Double Pin



EXCAVATORS 15 - 22 T

S6 AUGERS 150mm-1.5M Dia

5000

turth Drill

AUGER DIA (mm)

150

200 225

450

500

600

750

800

900

1000

1200

1500

9M

8.5M

8.5M

8.5M

7.5M

7.5M

7M

6.5M

6M

DRILLING DEPTH IN METRES**

MEDIUM

8.1M

7.7M

7.7M

7.7M

6.8M

6.8M

6.3M

5.9M

5.4M

4.5M

HARD

7.3M

7.3M

6.9M

6.9M

6.9M

6.1M

6.1M

5.7M

5.3M

4.9M

GUIDE TO DRILLING PERFORMANCE*

16,503-24,755 Nm Torque Range: Oil Pressure Range: 160-240 Bar 80-170 lpm Oil Flow Range: Speed Range: 12-26 rpm Unit Height: 1130mm

345mm Unit Diameter: 269 kg Unit Weight:

Single Pin Hitch **Hitch Options:**

Double Pin Hitch Cradle Hitch

Optional Extras: Pressure Relief Valve

2 Way Valve

75mm Square Output Shaft:



Double Pin Hitch



Single Pin Hitch



75mm Square



Double Pin Cradle Hitch



Bolt On Pressure Relief Valve



2 Way Valve Converts single acting hammer circuit into 2 Way auxiliary flow



600

750

900

1000

1200

7M


6.5M

6M

5.5M

^{*}These charts have been created as a guide only. Actual performance figures may differ. ** The data shown has been obtained, by Auger Torque, in a controlled environment. Auger Torque cannot quarantee that this environment can be replicated and as such cannot accept liability if these figures cannot be achieved.

^{***}Any data or specification contained within this documentation may be subject to change without prior notification. For further information please contact your authorised Auger Torque distributor.



AUGER SUMMARY

Full technical details of Augers, Extensions and Wear Parts can be found in the Auger section of this brochure.

S6 AUGERS

Auger Torque S6 Augers feature extra long flighted sections of shallow pitch flights. **Earth, Tungsten** and **Rock** variations are available.

Available in the following diameters:

150mm	300mm	500mm	900mm	S6 EXTENSIONS
200mm	350mm	600mm	1M	Available in the
225mm	400mm	750mm	1.2M	following lengths:
250mm	450mm	800mm	1.5M	1.5M 2M 2.5M 3M





DON'T LEAVE YOUR TEETH DOWN THE HOLE!



Augers shown feature Shock Lock™ Toothholders. Rock Teeth Augers are also available.



EXCAVATORS 20 - 45 T

PA SERIES AUGERS 300mm-1.5M Dia

Torque Range: 20,510-35,323 Nm Oil Pressure Range: 180-310 Bar

Oil Flow Range: 80-225 lpm Speed Range: 11-31 rpm Unit Height: 1411mm 406mm Unit Diameter: Unit Weight: 442 kg

Output Shaft Std: 110mm Square (Output Shaft adaptors available)



110mm Square



Single Pin Hitch

*	AUGER	DRILLING DEPTH IN METRES**					
GUIDE TO DRILLING PERFORMANCE*	DIA (mm)	SOFT	MEDIUM	HARD			
Σ	300	10.5M	9.5M	8.6M			
<u> </u>	350	\	*	—			
PER	400	10M	9M	8.1M			
ت ع	450	10M	9M	8.1M			
5	500	9.5M	8.6M	7.7M			
	600	9M	8.1M	7.3M			
2	750	9M	8.1M	7.3M			
	800	9M	8.1M	7.3M			
<u></u>	900	8.5M	7.7M	6.9M			
_	1000	8M	7.2M	6.5M			
	1200	7.5M	6.8M	6.1M			
	1500	7M	6.3M	5.7M			







EXCAVATORS 20 - 45 T

PA SERIES AUGERS 300mm-1.8M Dia

Torque Range: 24,612-42,387 Nm Oil Pressure Range: 180-310 Bar Oil Flow Range: 80-225 lpm Speed Range: 9-26 rpm Unit Heiaht: 1411mm 406mm Unit Diameter:

Output Shaft Std: 110mm Square (Output Shaft adaptors available)

442 kg



Unit Weight:





ж	AUGER DIA (mm)	DRILLING DEPTH IN METRES**			
Ž		SOFT	MEDIUM	HARD	
Σ	300	11.5M	9.5M	9.6M	
<u>.</u>	350	\	\	\	
	400	11M	10M	9.1M	
9	450	11M	10M	9.1M	
Ē	500	10.5M	9.6M	8.7M	
를	600	10M	9.1M	8.3M	
GUIDE TO DRILLING PERFORMANCE*	750	9M	8.1M	7.3M	
	800	9M	8.1M	7.3M	
	900	8.5M	7.7M	6.9M	
	1000	8M	7.2M	6.5M	
	1200	7.5M	6.8M	6.1M	
	1500	7M	6.3M	5.7M	
	1800	6M	5.4M	4.9M	



2 Way Valve Converts single acting hammer circuit into 2 Way auxiliary flow





EXCAVATORS 21 - 45 T

PA SERIES AUGERS 300mm-2.4M Dia

Torque Range: 23,758-47,515 Nm Oil Pressure Range: 160-320 Bar Oil Flow Range: 100-280 lpm Speed Range: 11-30 rpm Unit Heiaht: 1411mm 406mm **Unit Diameter:** Unit Weight: 472 kg Output Shaft Std: 110mm Square (Output Shaft adaptors available)



Square





Single Pin Hitch

IO DRILLING PERFURMANCE"	AUGER DIA (mm)	DRILLING DEPTH IN METRES**			
		SOFT	MEDIUM	HARD	
	300	12M	10.8M	9.7M	
	350	—	—		
	400	12M	10.8M	9.7M	
	450	11.5M	10.4M	9.4M	
	500	11.5M	10.4M	9.4M	
Ę	600	11M	9.9M	8.9M	
GOIDE IO D	750	10M	9M	8.1M	
	800	10M	9M	8.1M	
	900	9.5M	8.6M	7.7M	
	1000	9M	8.1M	7.3M	
	1200	8.3M	7.5M	6.8M	
	1500	7.5M	6.8M	6.1M	
	1800	6.5M	5.9M	5.3M	
	2000	5.8M	5.2M	4.7M	
	2200	5.3M	4.8M	4.3M	
	2400	4.8M	4.3M	3.9M	





Adaptor Plate for 50.000MAX

2 Way Valve Converts single acting hammer circuit into 2 Way auxiliary flow

Converts single

acting hammer

circuit into 2 Way

auxiliary flow

^{*}These charts have been created as a guide only. Actual performance figures may differ.

^{**} The data shown has been obtained, by Auger Torque, in a controlled environment. Auger Torque cannot quarantee that this environment can be replicated and as such cannot accept liability if these figures cannot be achieved.

^{***}Any data or specification contained within this documentation may be subject to change without prior notification. For further information please contact your authorised Auger Torque distributor.



AUGER SUMMARY

Full technical details of Augers, Extensions and Wear Parts can be found in the Auger section of this brochure.

PA AUGERS

Auger Torque PA Augers feature extra long flighted sections of shallow pitch flights and are available in 2.3M and 3.3M lengths. **Earth** and **Rock** variations are available. Available in the following diameters:

00mm	450mm	600mm	800mm	1.2M	2M	For Augers over 1.5 metres
50mm	500mm	700mm	900mm	1.5M	2.2M	diameter please call our sales
00mm	550mm	750mm	1M	1.8M	2.4M	office for further information.



AUGERS

Features of our Augers

HUB OPTIONS

Augers are available with all major standard hubs on the market, including:

2", 2.5", 3"and 4" Hex 50mm, 2" and 65mm Round 57mm, 75mm, 100mm, 110mm and 130mm Square ...to name but a few.

HEAVY DUTY TUBE

We know that our Augers can expect a tough life so we only use the highest grade steel and vary our tube size according to machine size and application. Our Augers have a reputation of being the toughest on the market.

SHALLOW PITCH FLIGHTS

By working with and, more importantly, listening to operators feedback we have developed the perfect pitch for our flights. It will cut at its maximum efficiency and, most importantly the spoil will stay on your Auger when you remove it from the hole.

SHOCK LOCK Tooth Locking System

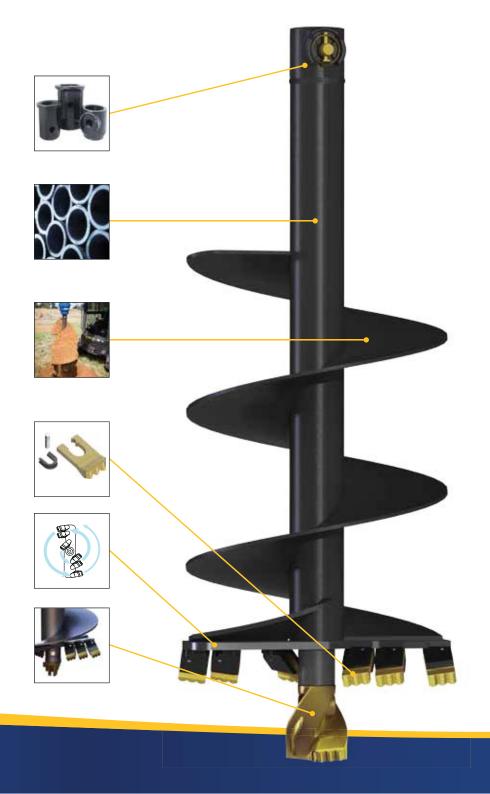
Are you tired of losing your teeth down the hole? With our patented **Shock LockTM** Tooth Locking System loss is now a thing of the past. The simple but effective locking pin holds teeth secure in both directions.

CONSTANT SPIRAL CUT

Our boring heads are designed with a Constant Spiral Cut. Teeth are located so that each makes its own fresh cut on every revolution and are angled to direct spoil towards the centre of the auger. The tooth cutting angle ensures spoil is broken up thoroughly to avoid any clogging.

PILOT AND TOOTH OPTIONS

Auger Torque Augers are offered with many different tooth and pilot options to suit your specific need. For example in the S4 range we offer up to eight different combinations and we have the know-how to help you select the optimal configuration.




S2 AUGERS

MICRO EXCAVATORS 0.75 - 1 T

With our patented **Shock Lock™** Tooth Locking System tooth loss is now a thing of the past. Using the **Shock Lock™** pin and rubber in our unique **Shock Lock™** tooth holders ensures your Auger teeth are safely locked in place and protected against shock fractures.

Replacing worn teeth is a breeze with this system, simply knock out the old pin with a standard hole punch and the tooth will slide out of the holder with ease. Acclaimed as the best system on the market you will never need to worry about fitting spare teeth due to losing them again.



HUB OPTIONS EARTH WEAR PARTS











33-9203-KIT



33-9121-KIT



S2/4 Shock LockTM Earth Tooth



Tungsten Pilot 33-9204-KIT



TUNGSTEN WEAR PARTS

S2/4 Shock Lock Tungsten Tooth 33-9122-KIT



EXTRAS

Pin & Clip 50 Round 42-1055-KIT



S1/2/4 Shock Lock™ **Tooth Holder** 33-1010

WEAR PARTS FOR GROUND CONDITIONS

EARTH (Shock Lock™)

Best suited to soft grounds like earth and clay.

TUNGSTEN (Shock Lock™)

Best used in dry, hard or medium ground conditions where floating rocks may be encountered. The perfect all-rounder if you are not sure about what you might encounter.



S4 AUGERS

MINI EXCAVATORS 1 - 5 T, MINI LOADERS, SKIDSTEER LOADERS UP TO 80HP AND TRUCK CRANES UP TO 9 T / METRE

STANDARD HUB OPTION

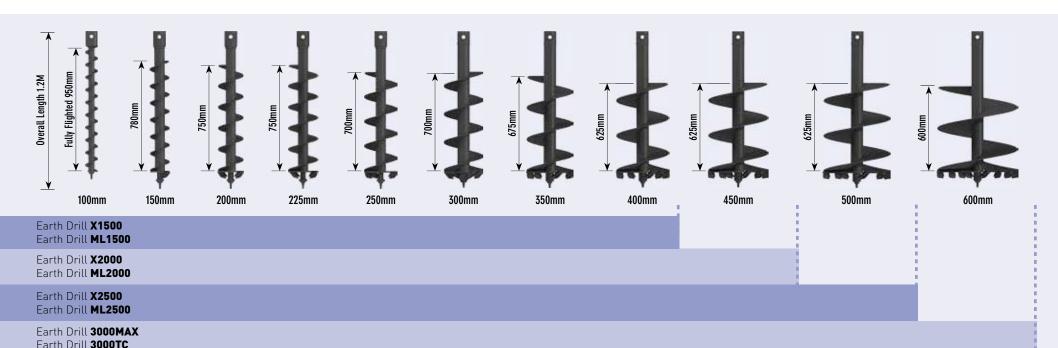


65mm Round



With our patented **Shock LockTM** Tooth Locking System tooth loss is now a thing of the past. Using the **Shock LockTM** pin and rubber insert in our unique **Shock LockTM** tooth holders ensures your Auger teeth are safely locked in place and protected against shock fractures.

Replacing worn teeth is a breeze with this system, simply knock out the old pin with a standard hole punch and the tooth will slide out of the holder with ease. Acclaimed as the best system on the market you will never need to worry about fitting spare teeth due to loss again.



Earth Drill **3500MAX**Earth Drill **4500MAX**

EARTH WEAR PARTS



S2/4 **Earth Pilot** 33-9203-KIT

S2/4 Shock Lock™

Earth Tooth 33-9121-KIT

TUNGSTEN WEAR PARTS







S4 S4 Shock Lock" Tungsten Pilot 33-9204-KIT Extra Dig Pilot Tungsten Tooth 33-9122-KIT 33-9212-KIT

EXTRAS



Pin & Clip

65 Round

30-0004-KIT



S1/2/4 Shock Lock™

Tooth Holder

33-1010





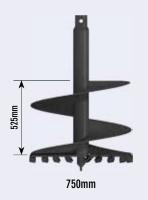



33-4106-KIT



S4 Drive Lugs 33-4102

33-4105 33-4110











* Overall Length given includes the auger fitted with wear parts.



WEAR PARTS REQUIRED FOR GROUND CONDITIONS

EARTH (Shock Lock™)

Best suited to soft grounds like earth and clay.

TUNGSTEN (Shock Lock™)

Best used in dry, hard or medium ground conditions where floating rocks may be encountered. The perfect all-rounder if you are not sure about what you might encounter.

EXTRA DIG PILOT

A stronger Pilot for more demanding ground conditions.

S5 AUGERS

EXCAVATORS FROM 4.5 - 8 T, TELEHANDLERS, HIGH FLOW SKIDSTEER LOADERS, BACKHOES AND TRUCK CRANES FROM 9 - 18 T / METRE

STANDARD HUB OPTION




75mm Square



With our patented **Shock LockTM** Tooth Locking System tooth loss is now a thing of the past. Using the **Shock LockTM** pin and rubber insert in our unique **Shock LockTM** tooth holders ensures your Auger teeth are safely locked in place and protected against shock fractures.

Replacing worn teeth is a breeze with this system, simply knock out the old pin with a standard hole punch and the tooth will slide out of the holder with ease. Acclaimed as the best system on the market you will never need to worry about fitting spare teeth due to loss again.



Earth Drill 5500MAX

Earth Drill 5000TC

Earth Drill 7000MAX

Earth Drill 7000TC

Earth Drill 8000MAX

EARTH WEAR PARTS



S5/6 S5/6 Shock Lock™ **Earth Tooth Earth Pilot** 33-9205-KIT 33-9126-KIT

TUNGSTEN WEAR PARTS



S5/6 Tungsten Pilot 33-9206-KIT



S5/6 Shock Lock™ **Tungsten Tooth** 33-9127-KIT

ROCK WEAR PARTS



S5/6 **S5/6 Rock Pilot Rock Tooth** 33-9207-KIT 33-9107



EXTRAS

Pin & Clip 57/75 Square 30-0002-KIT



S5/6 Shock Lock™ Tooth Holder 33-1011

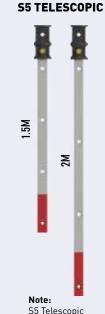


S5/6 Rock Tooth Holder 33-1013



S5/6 Drive Socket 1 3/4" Hex 33-4103

REQUEST



extensions only suitable for torques up to 16,000Nm.

S5 Telescopic extensions not suitable for 150 - 250mm diameter augers.











* Overall Length given includes the auger fitted with wear parts.

Augers over 1m - special order up to 1.2m

For Augers over 1 metre diameter please call our sales office for further information.

WEAR PARTS FOR GROUND CONDITIONS EARTH (Shock Lock™) Best suited to soft grounds like earth and clay.

TUNGSTEN (Shock Lock™)

Best used in dry, hard or medium ground conditions where floating rocks may be encountered. The perfect all-rounder if you are not sure about what you might encounter. ROCK (Taper Lock)

For very hard ground and tarmac where extra cutting is needed and high wear is expected. Most effective on machines with high down pressure.

S5 EXTENSIONS

1.5M

Z

⅀

S6 AUGERS

EXCAVATORS & BACKHOES FROM 8 - 22 T

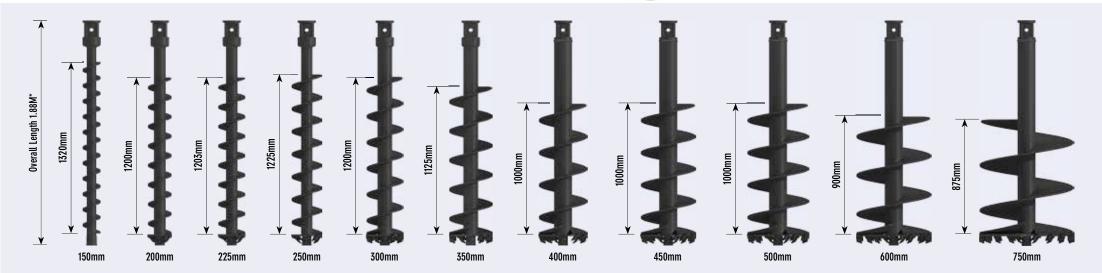
STANDARD HUB OPTION





With our patented **Shock LockTM** Tooth Locking System tooth loss is now a thing of the past. Using the **Shock LockTM** pin and rubber insert in our unique **Shock LockTM** tooth holders ensures your Auger teeth are safely locked in place and protected against shock fractures.

Replacing worn teeth is a breeze with this system, simply knock out the old pin with a standard hole punch and the tooth will slide out of the holder with ease. Acclaimed as the best system on the market you will never need to worry about fitting spare teeth due to loss again.



Earth Drill 10 000

Earth Drill 12 000MAX
Earth Drill 15 000MAX
Earth Drill 20 000MAX

Earth Drill 25 000MAX

EARTH WEAR PARTS



\$5/6 Earth Pilot 33-9205-KIT

S5/6 Shock Lock™ **Earth Tooth** 33-9126-KIT

TUNGSTEN WEAR PARTS



S5/6 Tungsten Pilot 33-9206-KIT



S5/6 Shock Lock™ **Tungsten Tooth** 33-9127-KIT

ROCK WEAR PARTS



S5/6 Rock Pilot 33-9207-KIT



S5/6 Rock Tooth 33-9107

EXTRAS



Pin & Clip S5/6 Shock Lock™ Tooth Holder 57/75 Square 30-0002-KIT 33-1011

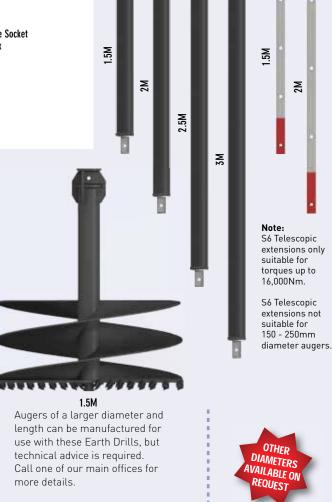


S5/6 Rock **Tooth Holder** 33-1013





S5/6 Drive Socket 1 3/4" Hex 33-4103




S6 EXTENSIONS

S6 TELESCOPIC

800mm







All the Augers above are shown with **Shock Lock**TM Tooth Holders. Rock Teeth require a Rock Tooth version of the Auger.



WEAR PARTS FOR GROUND CONDITIONS

EARTH (Shock Lock™)

Best suited to soft grounds like earth and clay.

TUNGSTEN (Shock Lock™)

Best used in dry, hard or medium ground conditions where floating rocks may be encountered. The perfect all-rounder if you are not sure about what you might encounter.

ROCK (Taper Lock)

For very hard ground and tarmac where extra cutting is needed and high wear is expected. Most effective on machines with high down pressure.

PA AUGERS

EXCAVATORS 17 - 45 T

STANDARD HUB OPTION

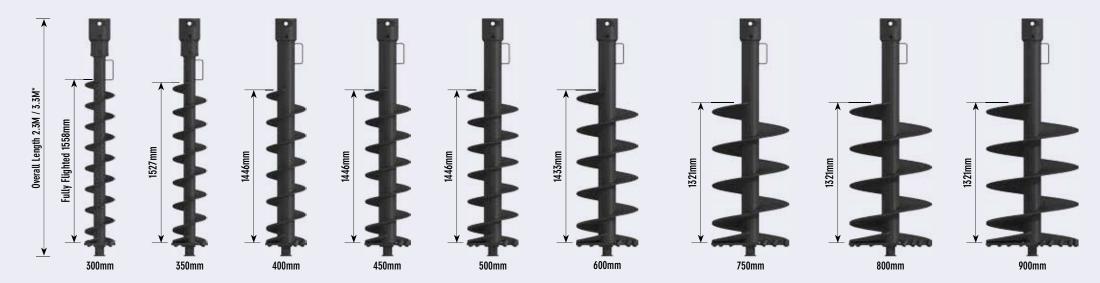


PA Augers are available in 2.3 metre or 3.3 metre lengths as standard -Please specify when ordering



The PA Range of Augers are the most heavy-duty units available and are available in 2.3 metre and 3.3 metre lengths as standard. Fully flighted versions are available also.

Our standard PA Auger range has a maximum diameter of 1.5m however Augers with a diameter of up to 2.4m can be manufactured on request. Contact our sales office for further information.



Earth Drill 35 000MAX

Earth Drill 42 000MAX

Earth Drill 50 000MAX

EARTH WEAR PARTS



33-9208-KIT

Earth Tooth 33-9108

ROCK WEAR PARTS



Rock Pilot 33-9209-KIT





Rock Tooth 33-9109

EXTRAS



PA EXTENSIONS

Pin & Clip 110 Square 23-3900-KIT



PA TELESCOPIC


PA Rock Tooth Holder 33-1012

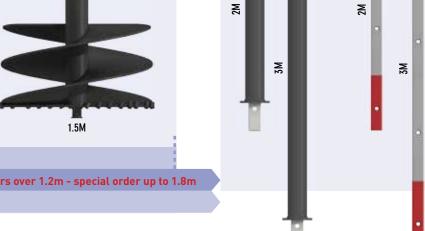


Drive Socket 33-4104

The PA Rock Pilot can be purchased in separate sections or as a whole assembly when buying replacement parts.

For Augers over 1.2 metres diameter please call one of our main offices for further information.







WEAR PARTS FOR GROUND CONDITIONS

EARTH (Taper Lock)

Best suited to soft grounds like earth and clay.

ROCK (Taper Lock)

For very hard ground and tarmac where extra cutting is needed and high wear is expected. Most effective on machines with high down pressure.

^{*} Overall Length given includes the auger fitted with wear parts.

TCH Auger Range

For the most demanding drilling situations

HUB OPTIONS

Tapered Cutting Heads are available in 2 popular sizes; 75mm and 110mm Square.

HEAVY DUTY TUBE

We know that the TCH Auger range will be be used for the toughest applications so we only use the highest grade steel and vary our tube size according to machine size and application.

SHALLOW PITCH FLIGHTS

By working with and, more importantly, listening to operators feedback we have developed the perfect pitch for our flights. It will cut at its maximum efficiency and, most importantly the spoil will stay on your cutting head when you remove it from the hole.

TAPERED CUTTING PATH

Our cutting heads are designed with a Constant Spiral Cut. Teeth are located so that each makes its own fresh cut on every revolution and are angled to direct spoil towards the centre of the Cutting Head. The tooth cutting angle ensures spoil is broken up thoroughly to avoid any clogging.

ROCK PILOT AND TOOTH

Auger Torque Tapered Cutting Heads are offered with our rugged Rock tooth and pilot options to suit your specific need.





FEATURES

- O Drilling performance is increased due to precisely calculated tooth positions along the edges of the cutting head
- O Improved productivity when cutting through hard ground and fractured rock
- O The positioning of the teeth increases the penetrative forces which can be found on the tooth cutting edge
- O This increase in force fractures the substrate into large pieces bringing them to the surface at an increased rate compared to traditional cutting heads
- O Patents Pending:

British Patent Pending: 1505626 Australia Patent Pending: 2015201716





Truck Cranes & The Rope Wind Hitch

Growing in popularity, truck cranes allow a great deal of flexibility when working off site. On-board hydraulics allow trucks to deliver materials where no loading facilities are available.

Equally, remote working can be made easy by using the truck crane boom for earth drilling operations. Flat bed trucks equipped with Truck Crane Earth Drills turn telegraph and power pole as well as street light installations into a single man operation and foundation piling can all be facilitated with the use of one vehicle.

The ingenious Auger Torque Rope Wind Hitch allows for safe and secure storage during transit without the need to disassemble the unit from the boom.

BOOM CLAMP

Auger Torque manufactures all hitches in-house, ensuring custom precision fit to any crane*.

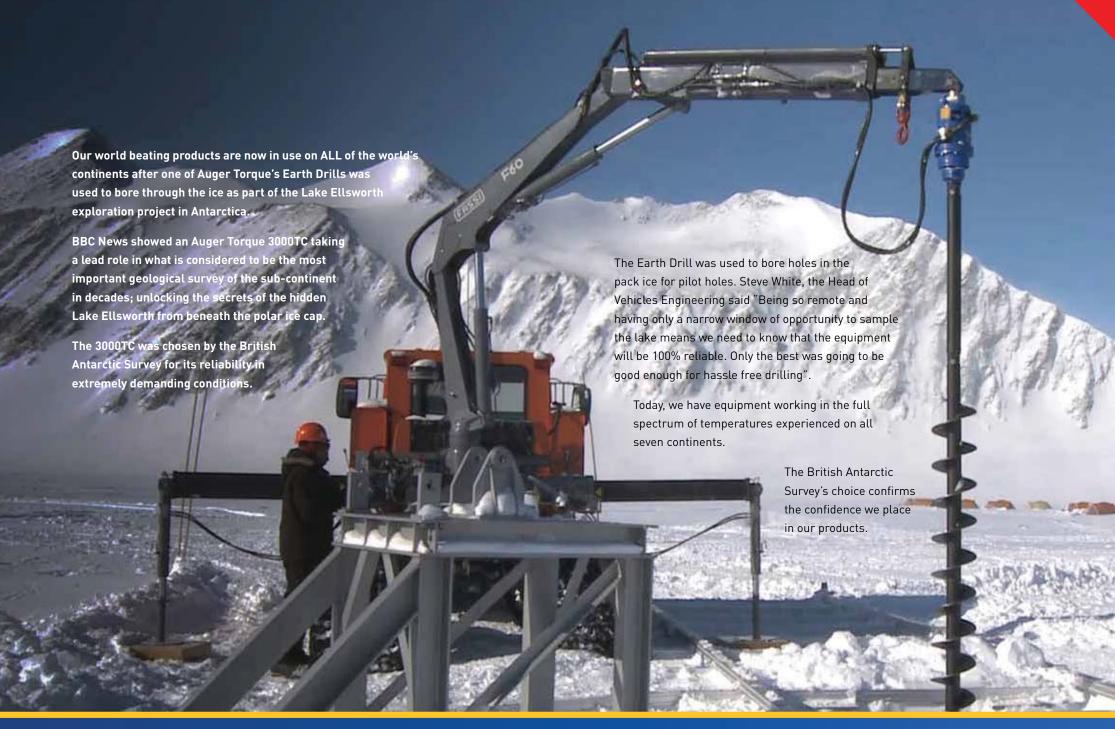
Advise our sales team of the make and model of your crane as lots of variations are available prefabricated off the shelf ready for immediate delivery.

ROPE WIND HITCH

A simple but effective solution for transporting an Earth Drill on a Truck Crane. Utilising the rotation of the Earth Drill the unit can be lifted up under the boom of the crane after use and locked into position, making the whole unit secure during travel.

*Contact Auger Torque for further details.





XHT Torque Heads

Features of our Screw Pile Torque Heads

Auger Torque is proud to announce the release of our brand new XHT Series Torque Heads. Specifically designed and ideally suited to foundation screw pile applications this series heralds a new era in the world of screw pile torque heads.

The new torque heads are available to suit machines from as little as 24T all the way to 50T and are designed and manufactured in-house at Auger Torque's UK facility, quaranteeing class leading workmanship and the reliability Auger Torque is famous for.

INTEGRAL GEAR OIL COOLING

Our unique design allows for efficient oil cooling via auto circulation of the fluid without the need for an external mechanical pump. This system effectively protects your investment during extreme high torque screw pile applications.

EPICYCLIC GEARBOX

Torque is amplified by using the unique Auger Torque planetary gearbox. This system allows the motors output torque to be multiplied with extreme efficiency as well as ensuring the durability and reliability you need.

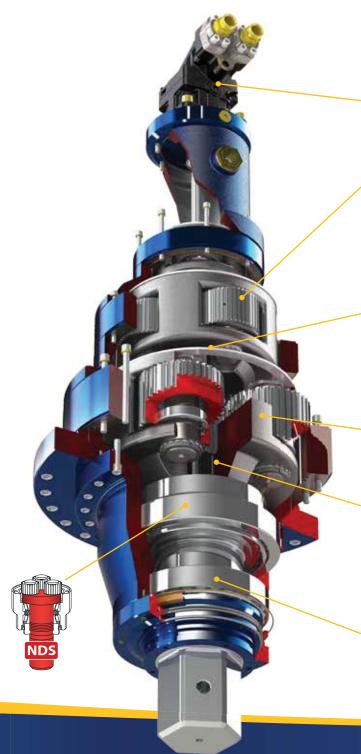
HIGH QUALITY HYDRAULIC MOTORS

As with our Earth Drill range, we use the highest quality suppliers to develop the most reliable attachments available on the market today.

NON-DISLODGEMENT SHAFT

Unique to Auger Torque, the Non-Dislodgement Shaft is a single piece drive shaft assembled top down and locked into the XHT Torque Head housing. This design guarantees that the shaft will never fall out, making for a safer work environment, not only for the operator but also any surrounding workers, a MUST-HAVE

FEATURE for any safety conscious company.



BENT AXIS
PISTON MOTOR

INTEGRAL GEAR OIL COOLING SYSTEM

(DESIGNED FOR LONG DUTY CYCLES)

CARRIER RISE SUPPRESSION SYSTEM

(CRSS)

MODULAR GEAR CARRIERS

HYBRID OIL CIRCULATION SYSTEM

(HOCS)

OVER
ENGINEERED
BEARINGS



XHT Torque Heads





EXCAVATORS 24 - 50 T

Torque Range: 64,830-141,816 Nm Oil Pressure Range: 160-350 Bar

Oil Flow Range: 100–320 lpm Speed Range: 4–13 rpm

Unit Height: 2166mm Unit Diameter: 825mm Unit Weight: 2400 kg

Hitch Options: Single Pin Hitch

Double Pin Hitch

Double Pin Cradle Hitch

Output Shaft: 180mm Hex





180mm Hex



Screw Pile Installations





Many of Auger Torque's Earth Drills, from the robust Earth Drill 10,000 upwards, are excellent tools for screw pile installation due to their high levels of torque and range of rotational speed.

Couple this with the all new electronic torque metering linkage block which has an accuracy rating of over 99% and you have all you need for fast and precise Screw Pile installation.

Screw piles can be used as a steel foundation solution for railway and highway installations, masts, towers, cantilever gantries, platforms, lighting columns and sign posts. They support structures in both tension and compression, providing an ideal solution where overturning forces are significant or when ground conditions aren't suitable for other methods of foundation.

Quick and easy to install, in many cases the piles and associated structures can be installed in a day. Using the torque metering linkage block, applied torques can be displayed and logged for data analysis. Made from galvanised steel, Screw Piles are also maintenance free and reusable after removal from temporary installations.

BENEFITS OF SCREW PILES INCLUDE:

- O Quick and easy to install
- O No concrete mixing or curing time
- O No excavations needed or spoil to remove
- O Suitable for soft or mixed composite ground
- O Installations possible in low temperatures and wet conditions
- O Can be installed around existing underground services
- O Removable and re-useable

Screw Piles can be made to customers own specifications - talk to your closest Auger Torque main office for more information.

Alignment Monitor

Perfect for Auger and Screw Pile applications, the Auger Torque Alignment Monitor is the essential tool for ensuring your application is precise and quick.

Not restricted to parent machine size, the Alignment Monitor is easy to install. With universal mounting of both the alignment sensor and user display, the sensor is fixed to the top of your existing earth drill. The bright colour display is mounted inside the operators cab in a convenient location. Plug the power lead into the 12/24V power socket, and you're good to go.

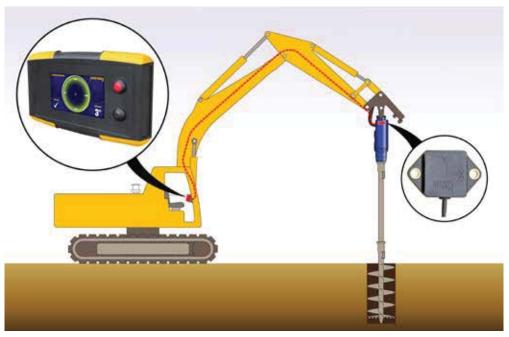
The Alignment Monitor has 4 sensitivity settings from 1 to 5° increments, allowing you to adjust to suit the application.

Now that the operator can see the alignment in all directions, there is no need for additional operatives. Perfectly aligned installations are now a one man operation.

FEATURES

- O Plug and play capability
- O Alignment display easily installed in operator cab
- O A compact, bright colour interface
- O Alignment sensor fits to your existing earth drill
- O Sensitivity adjustment to suit the application
- O IP54 rated suitable for use in all weathers
- O 12-24V operating range
- O One man operation







Torque Monitor

Applying the correct torque during the installation of Screw Piles is paramount to ensure the structure is safely secured.

Receiving data of real-time applied torque which is accurate to 99.7% for this critical procedure is made easy with this new Auger Torque device.

The Torque Monitor is simply attached between the mounting bracket and the Earth Drill hood pin.* The sophisticated sensors inside send instant data to a hand-held PDA, allowing operators to work with ultimate efficiency.

Our Torque Monitor's are able to measure torque values up to 65,000Nm. The Monitor's are ideally suited to the Earth Drill range 10,000MAX - 50,000MAX range and our XHT Torque Head range, but will work in conjunction with the majority of our other Earth Drills.

FEATURES

- O Measure up to 65,000Nm
- O Quick and easy to install
- O Correct torque measurement when installing screw anchors to an accuracy of 99.7%
- O Allows operators to work with ultimate efficiency
- O Wireless transmission
- O Real time data transfer
- O Compatible with Auger Torque and OEM earth drills

*XHT225: mount onto output shaft



TM25

Torque Range: 5,000-25,000 Nm
Earth Drill Range: 10,000-25,000MAX
Unit Height: 430mm
Unit Diameter: 270mm
Unit Weight: 59kg
Hitch Connection: Single Pin
Pin Diameter: 45mm
Outional Extras: Handheld PDA



TM65

Torque Range: up to 65,000 Nm
Earth Drill Range: 30,000MAX-50,000MAX
Unit Height: 510mm
Unit Diameter: 290mm
Unit Weight: 80kg
Hitch Connection: Single Pin
Pin Diameter: 60mm
Optional Extras: Handheld PDA



TRENCHER ATTACHMENTS

Features of our Trenchers

HIGH QUALITY MOTOR AND GEARBOX

Using only the highest quality hydraulic motors that allow flow rates of up to 150LPM and then amplified by Auger Torque's own 'bullet-proof' planetary gearbox means that our trenchers have the reliability you need and the power to ensure your trenching is carried out with ease.

EPICYCLIC GEARBOX

Torque is amplified by using the unique Auger Torque planetary gearbox. This system allows the motors output torque to be multiplied with extreme efficiency as well as ensuring the durability and reliability you need.

MULTIPLE TEETH COMBINATIONS

Chains are available in a number of different teeth configurations for trenching in soft ground, mixed grounds and even permafrost, allowing you to get the job done quickly.

ADJUSTABLE DEPTH SKID

A great feature that will make your job much easier is the precision depth control skid, which enables the operator to set the machine at up to three different trench depths.

HOSE & COUPLER OPTIONS

All Trenchers are supplied as standard with high quality hoses and couplers.



The days of your trenching bucket may well be over.

The laborious task of digging a trench has been transformed since the advent of the Trencher Attachment.

Suitable Loaders and Excavators, Auger Torque's range of Trenchers cover depths from 0.6 to 1.5 meters and widths up to 350mm. The spoil is piled neatly to the side of the trench by the integral auger.

Experience how Trencher Attachments can make light work of your construction project.





- Ground Heat Pump Systems
 - Drainage & Irrigation
 - o Gas / Water Piping Electric Cable
 - Fibre Optic Cable
 - Larger Bore Gas / Water Piping
 - Hedge & Tree Planting



MT Trencher Range

- o Ground Heat Pump Systems
- O Drainage & Irrigation
- o Gas / Water Piping
- o Electric Cable
- o Fibre Optic Cable
- O Hedge & Small Tree Planting





EXCAVATORS 2.5 - 4.5 T & SKIDSTEER LOADERS

For Trenches 300-600mm Depth

 0il Pressure Range:
 160-240 Bar

 0il Flow Range:
 35-65 lpm

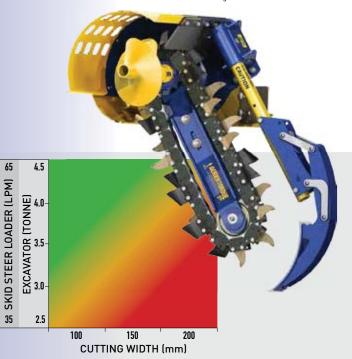
 Unit Width:
 850mm

 Unit Height:
 736mm

 Unit Length:
 1465mm

 Cutting Width Range:
 100-300mm

Technical data may be subject to change without notice.





EXCAVATORS 3 - 5 T & SKIDSTEER LOADERS

For Trenches 600-900mm Depth

 0il Pressure Range:
 180-240 Bar

 0il Flow Range:
 45-80 lpm

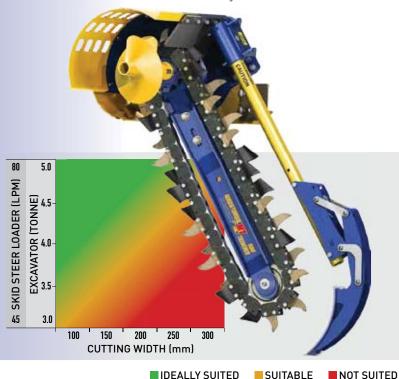
 Unit Width:
 850mm

 Unit Height:
 736mm

 Unit Length:
 1800mm

 Cutting Width Range:
 100-300mm

Technical data may be subject to change without notice.



EARTH WEAR PARTS



Earth Tooth Left Hand 44-2011



Earth Tooth Right Hand 44-2010

TUNGSTEN WEAR PARTS



Tungsten Tooth Left Hand 44-2003



Tungsten Tooth Centre 44-2002



Tungsten Tooth Right Hand 44-2001

BOOM SPARE PARTS

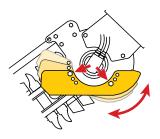


MT Sprocket 42-1033

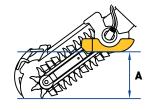


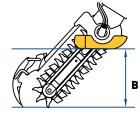
Nose Roller, Bearing & Circlip Kit 42-1900-KIT

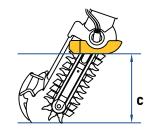
TRENCH DEPTH CAPABILITY



Adjustable Depth-control Skid allows for 3 different depth settings







	DEPTH A	DEPTH B	DEPTH C	
MT 600	300mm	450mm	600mm	
MT 900	600mm	750mm	900mm	

MOUNTING HITCH OPTIONS

Two versions of mounting hitches are available;

SIDE SHIFT FRAME

For Skidsteer Loaders

MINI LOADER FRAME

for Mini Loaders

EXCAVATOR HITCH

Available in several pin sizes to fit most machines.

Pin diameter options

 30mm:
 15-53000

 35mm
 15-53500

 40mm
 15-54000

 45mm
 15-54500

GROUND CONDITIONS

EARTH

Best suited to soft grounds like earth and clay.

COMBINATION

Best used in dry, hard or medium ground conditions.

TUNGSTEN

Best used in dry, hard ground conditions.

CHAIN OPTIONS

There are a choice of 3 chain options for each machine to allow for differing ground conditions. Check the chain widths available against Auger Torque charts, price lists and specifications.







TUNGSTEN Hard Ground / Frozen


CHAIN WIDTH OPTIONS

	100mm	150mm	200mm	250mm	300mm
MT 600 Earth	44-2901	44-2903	44-2905	44-2940	44-2936
MT 600 Combination	44-2902	44-2904	44-2906	44-2919	44-2937
MT 600 Tungsten	44-2918	44-2913	44-2914	44-2945	44-2938
MT 900 Earth	44-2907	44-2909	44-2911	44-2939	44-2933
MT 900 Combination	44-2908	44-2910	44-2912	44-2915	44-2934
MT 900 Tungsten	44-2916	44-2920	44-2921	44-2941	44-2935



XHD Trencher Range

- O Ground Heat Pump **Systems**
- o Drainage & Irrigation
- o Larger Bore Gas / Water Piping
- O Deep Electric Cable
- o Fibre Optic Cable
- o Hedge & Tree **Planting**



EXCAVATORS 5 - 10 T

& SKIDSTEER LOADERS

For Trenches 800-1200mm Depth

Oil Pressure Range: 180-240 Bar Oil Flow Range: 70-110 lpm Unit Width: 1018mm Unit Height: 808mm 2262mm Unit Lenath: Cutting Width Range: 150-300mm

Technical data may be subject to change without notice.

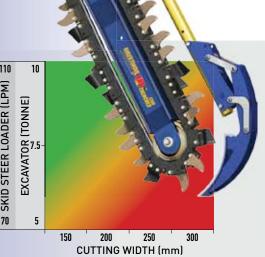


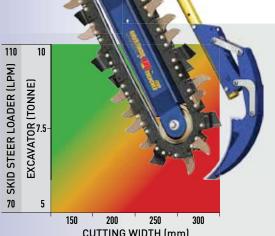
EXCAVATORS 5 - 10 T & SKIDSTEER LOADERS

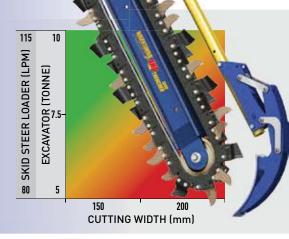
For Trenches 1000-1500mm Depth

180-240 Bar Pressure: Oil Flow Range: 80-115 lpm Unit Width: 1018mm Unit Height: 808mm Unit Length: 2562mm Cutting Width Range: 150-200mm

Technical data may be subject to change without notice.







■IDEALLY SUITED

SUITABLE NOT SUITED

EARTH WEAR PARTS

Earth Tooth **Earth Tooth** Left Hand Right Hand 44-3001 44-3001

TUNGSTEN WEAR PARTS



Tungsten Tooth Left Hand 44-3003



Tungsten Tooth Centre 44-3004



Tungsten Tooth Right Hand 44-3005

BOOM SPARE PARTS

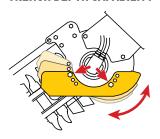


XHD Sprocket 43-1019

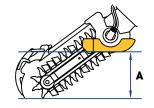


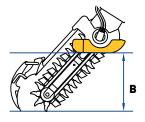
Nose Roller, Bearing & Circlip Kit 43-1900-KIT

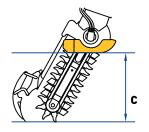
TRENCH DEPTH CAPABILITY



Adjustable Depth-control Skid allows for 3 different depth settings







	DEPTH A	DEPTH B	DEPTH C	
XHD 900	600mm	750mm	900mm	
XHD 1200	800mm	1000mm	1200mm	
XHD 1500	1000mm	1250mm	1500mm	

MOUNTING HITCH OPTIONS

Two versions of mounting hitches are available;

SIDE SHIFT FRAME

For Skidsteer Loaders

MINI LOADER FRAME

for Mini Loaders

EXCAVATOR HITCH

Available in several pin sizes to fit most machines.

Pin diameter options

40mm	15-64000
45mm	15-64500
50mm	15-65000
55mm	15-65500
60mm	15-66000
65mm	15-66500

GROUND CONDITIONS

EARTH

Best suited to soft grounds like earth and clay.

COMBINATION

Best used in dry, hard or medium ground conditions.

TUNGSTEN

Best used in dry, hard ground conditions.

CHAIN OPTIONS

There are a choice of 3 chain options for each machine to allow for differing ground conditions. Check the chain widths available against Auger Torque charts, price lists and specifications.







CHAIN WIDTH OPTIONS

	150mm	200mm	250mm	300mm	350mm
XHD 900 Earth	44-3904	44-3907	44-3910	44-3913	44-3916
XHD 900 Combination	44-3905	44-3908	44-3911	44-3914	44-3917
XHD 900 Tungsten	44-3906	44-3909	44-3912	44-3915	44-3918
XHD 1200 Earth	44-3922	44-3925	44-3928	44-3931	-
XHD 1200 Combination	44-3923	44-3926	44-3929	44-3932	-
XHD 1200 Tungsten	44-3924	44-3927	44-3930	44-3933	-
XHD 1500 Earth	44-3937	44-3940	-	-	-
XHD 1500 Combination	44-3938	44-3941	-	-	-
XHD 1500 Tungsten	44-3939	44-3942	-	-	-



Sweeper Broom

Auger Torque brooms are precision engineered from high grade steel. Easy adjustment, simple brush replacement, high quality hydraulic motors and low maintenance design are just a few of the features. With the optional high capacity, low profile water spray system for keeping airborn dust to a minimum, our brooms really do stand out from the rest.

Available for Skid Steer Loaders, Front End Loaders and Telehandlers means we will be able to help you out with the right broom for your application.

Call your nearest Auger Torque dealer for more information.



FEATURES

- O 1800mm sweep width
- O Forward and reverse motion
- O Fit motor to left or right side of sweeper to suit hydraulic connections
- O Lockable bucket cover for convenient brush access
- O Lightweight aluminium brush assembly Easy brush replacement
- O Simple brush depth adjustment
- O Reversible bolt on cutting edge
- O Easy-change rubber dust suppression skirts
- O Water spray system (optional)
- O Rear guide wheels
- O Low profile design for enhanced operator visibility
- O Low maintenance

SWEEPER 1800

Oil Pressure Range: 240 Bar max
Oil Flow Range: 65–115 lpm
Hose Ports: 1/2" BSP
Sweep Width: 1800mm
Brush Diameter: 600mm
Unit Width: 2183mm
Unit Height: 627mm
Unit Depth: 1339mm
Unit Weight: 470 kg

Optional Extras: Water Spray System

Hedge Trimmer

We are pleased to announce a new addition to our ever increasing line of high quality attachments. The Auger Torque T150 Hedge Trimmer.

The Auger Torque Hedge Trimmer is the perfect addition for excavators (1.5T - 8T) and Skidsteer loaders, and offers a variety of motor sizes to suit your application. The newly designed mounting frame allows you to quickly switch the Hedge Trimmer between the left and right hand side of the parent machine. When fitted to a Skid Steer, it can also be used to cut grass and brush. Attaching the optional tooth extension provides a full 2.5m cutting length. This is sure to make trimming more precise, efficient and will provide yet another way to expand the versatility of existing machines.



T150

Oil Pressure Range: 28–220 Bar
Oil Flow Range: 25–75 lpm
Suitable For: 1.5T – 8T Excavators

Skid Steer Loaders

Cutting Length: 1500mm

Max. Cutting Dia: 40mm

Unit Width: 1537mm

Unit Height: 292mm

Unit Depth: 357mm

Unit Weight: 69 kg


Hitch Options: Double Pin Hitch

Skid Steer Frame

Hoses Included: \

EXTENSION

Cutting Length: 1000mm
Unit Width: 1058mm
Unit Height: 120mm
Unit Depth: 217mm
Unit Weight: 26 kg



Skid Steer Loader Pallet Forks

Ideal for site locations where pallet handling is needed but the site is unmade or too rough for a fork lift truck.

FEATURES

- O Large range of tine options available up to 2000 Kg's
- O Fully adjustable tines with locking pins
- O Tines are fixed at the top and heel preventing bouncing while carrying loads
- O High visibility brick guard giving you good vision whilst loading and unloading crucial in a safety conscious age
- O Side step for easy entry and exit of the cab
- O Can be disassembled and packed into a compact storage space when not in use





Weight Capacity: 1500kg
Tine Height: 550mm
Tine Width: 80mm
Tine Length: 1070mm
Tine Thickness: 40mm

MEDIUM CAPACITY PALLET FORKS

Assembled Height: 930mm
Assembled Width: 1185mm
Assembled Length: 1340mm
Kit Weight: 176kg

Technical data may be subject to change without notice.

PAULET PF 1800 FORKS

Weight Capacity: 1800kg
Tine Height: 550mm
Tine Width: 100mm
Tine Length: 1220mm
Tine Thickness: 40mm

HIGH CAPACITY PALLET FORKS

Assembled Height: 930mm
Assembled Width: 1185mm
Assembled Length: 1490mm
Kit Weight: 196kg

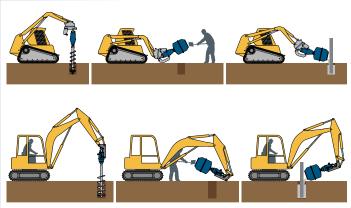
Technical data may be subject to change without notice.

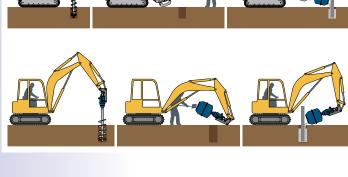


Mixer Bowls

Available with a 180 Litre capacity, the Auger Torque Mixer Bowl attaches quickly and easily to our Earth Drills.

Mixing in inaccessible areas where stand alone machines are not practical has never been easier. Skidsteer and Excavator mount brackets are available. A Mixer Bowl is the perfect addition to our Mini Loader Earth Drill range.





Ideal for fencing contractors, with the aid of the Mixer Cradle Hitch the Auger can be quickly removed and the Mixer Bowl attached and locked in place with the standard Auger Pin. After the concrete has been laid the Auger can be replaced for the next post.

When used on Skidsteer machines the mixer bowl requires the use of a mixer cradle that is mounted easily to any of our Skidsteer loader frames.





EXCAVATORS 1 - 8 TONNES, MINI LOADERS & SKID STEERS

Machine Compatibility: X1500 - 7000MAX 180 Litres **Bowl Capacity:** Unit Depth: 690mm Unit Diameter: 724mm 33kg Unit Weight:

Technical data may be subject to change without notice.

Stump Planers

Removal of tree stumps is a job which, at best, is noisy, messy and time consuming. Traditional methods of removal shower chippings over a wide area making clean up a time-consuming exercise.

With the Auger Torque Stump Planer, tree stumps are removed effortlessly and quietly and clean up time is reduced significantly.

The Auger Torque Stump Planer is the quick and easy attachment to any Earth Drill for the effective, clean removal of tree stumps of any size.

If you need to clear ground in preparation of works or earth drilling there is no better way to remove the remains of trees. Stump Planers are available in numerous sizes with a range of different hub options for different demands.

Quick and easy with minimal mess compared to traditional stump grinding makes this a must-have product for those working in ground preparation and woodland maintenance.



Hardened Steel blades



Hardened Steel pilot



Stability bars





EXCAVATORS 1 - 5 TONNES & SKIDSTEERS

Earth Drill Compatibility: X2500 - 4500MAX

 Diameter:
 250mm

 Length:
 635mm

 Hub Options:
 65 Round

 Unit Weight:
 25 kg

Technical data may be subject to change without notice.





EXCAVATORS 4.5 - 8 TONNES & HIGH FLOW SKIDSTEERS

Earth Drill Compatibility: 5500MAX - 8000MAX

 Diameter:
 350mm

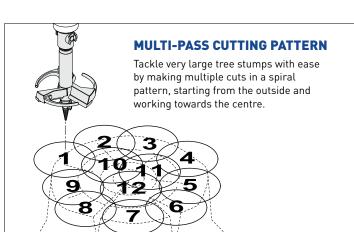
 Length:
 675mm

 Hub Options:
 75 Square

 Unit Weight:
 33 kg

Technical data may be subject to change without notice.







The unique pilot engages with the top surface of the tree stump drawing the tool down allowing the blades to engage with a clean horizontal cut.



As the blades rotate they shave the wood into a tidy pile and pull the planer down further.



When the planer has achieved a deep cut, reposition to overlap the first hole and repeat the process until all of the stump is removed.



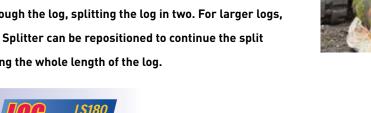
Stump removal is now a clean and quiet operation which can be performed quickly and efficiently by a single operator.

Log Splitter

It's quick and efficient. Augertorque's new Log Splitter for processing and recycling logs.

The compact and robust Log Splitter makes light work of processing those fallen trees into manageable pieces.

As the Log Splitter rotates, the self-guiding threaded body engages with the timber and draws the splitter into the log. The conical shape quickly works its way through the log, splitting the log in two. For larger logs, the Splitter can be repositioned to continue the split along the whole length of the log.





Earth Drill Compatibility: X2000 - 4500MAX
Diameter: 180mm
Length: 300mm

Hub Options: 65 Round Unit Weight: 14.6 kg

Technical data may be subject to change without notice.









Notes	



